SETUP AND WIRING EXAMPLES

The following examples show some of the ways that KEF Architectural products may be used in your project. Included are wiring diagrams and the product settings required for each example.

PRODUCT SETTINGS

KASA500, as well as some Architectural subwoofers, have mode selection switches. The modes required are found with each example. For example, the following icon shows the switch when BYPASS is selected.



NOTE: When Ci200QSb-THX is used with KASA500, ensure the CROSSOVER mode is set to bypass. When powered by a standard amplifier that does not feature a crossover, set the CROSSOVER mode to ON.

KASA500

single speaker will fit.

DUAL STEREO

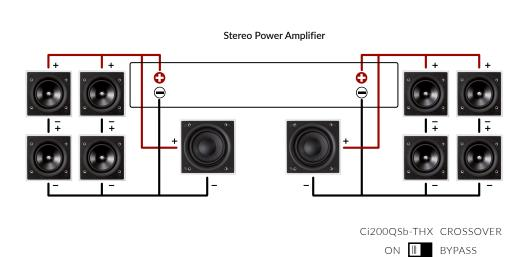
tweeter placement, as illustrated below.

KASA500 has DIP switches on the rear to adjust the line output (high pass filter) and the internal DSP (for KEF Architectural subwoofers). Please contact KEF Technical Support, or consult the DIP switch chart for advice on the best settings for your particular KEF speakers and subwoofers. Also note that KASA500 may be used in place of any 'generic' stereo amplifiers in these examples.

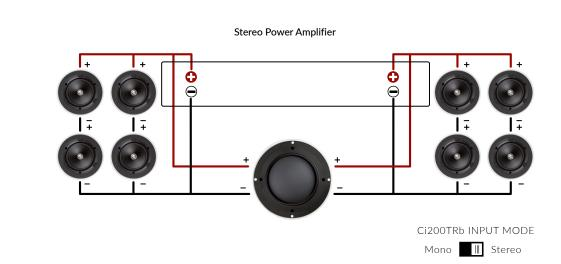
SUB/SAT AND SOUNDLIGHTS

These diagrams show examples of how KEF Architectural speakers may be utilised. Additional speaker pairs may be added, as long as good practices are observed in regards to nominal.

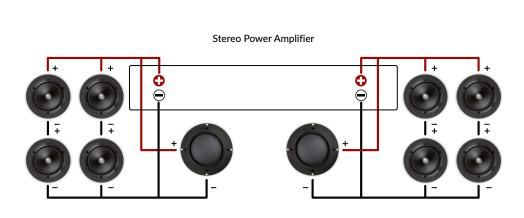
PASSIVE SUB/SAT SYSTEM (STEREO SUBWOOFERS)



PASSIVE SUB/SAT SYSTEM (Ci200TRb STEREO MODE)

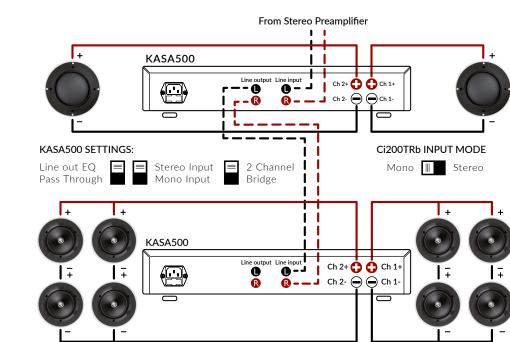


PASSIVE SUB/SAT SYSTEM (Ci200TRb MONO MODE)



Ci200TRb INPUT MODE Mono 🔳 Stereo

ACTIVE SUB/SAT SYSTEM 1



STEREO TO MONO TRANSFORMER (CITR-SM)

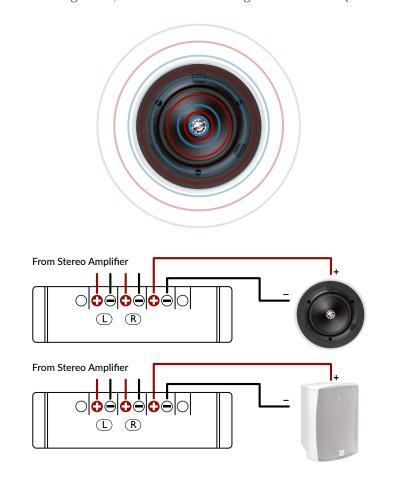
SINGLE SPEAKER SOLUTIONS

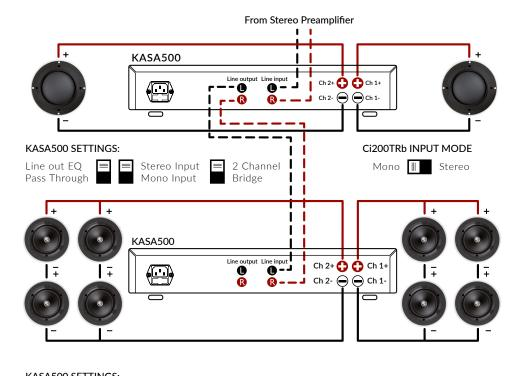
KEF has two ways of bringing phenomenal sound into situations where space is at a premium and only a

The Dual Stereo special application loudspeakers feature two tweeters and a dual voice coil woofer. Stereo

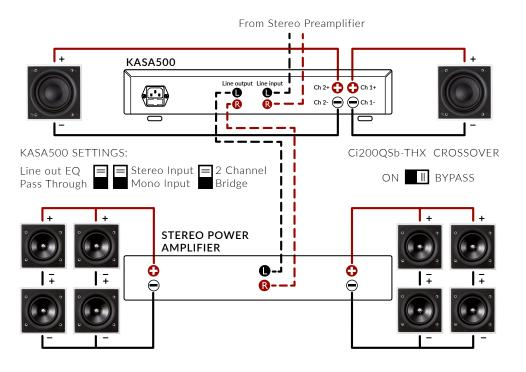
soundstage is created by combining the dispersion effect of the Tangerine Waveguide with asymmetrical

The CiTR-SM converts a stereo amplifier signal into mono, allowing any KEF Architectural loudspeaker to deliver all the music from a single unit, with all the room filling benefit of Uni-Q.





ACTIVE SUB/SAT SYSTEM 2

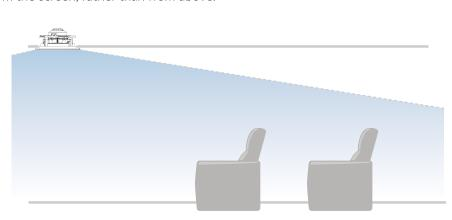


UNI-Q BENEFITS

KEFs signature Uni-Q Driver Array is a point source that places the tweeter at the exact acoustic centre of the midrange driver. The unique benefits of Uni-Q makes it the ideal solution for custom installation:

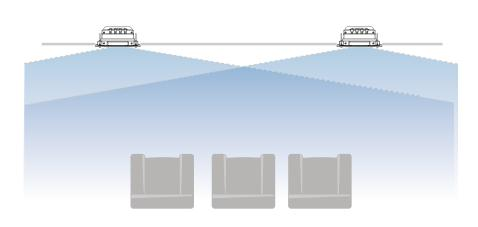
IN-CEILING LCR

By installing a KEF ceiling speaker as close to the front wall as possible, all listeners will hear the sound as if it is coming from the screen, rather than from above.



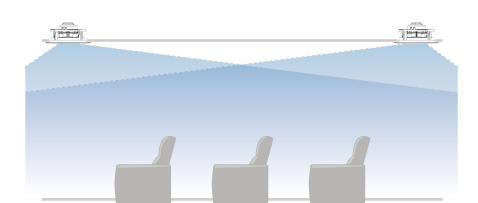
SIT ANYWHERE

Equal directivity sound of up to 160° delivers pinpoint imaging and effortlessly natural performance across a huge listening area, ensuring everybody shares the same experience.



DOLBY ATMOS FOR ALL

The huge off-axis response ensures that everybody in the front row receives all the information from the rear Atmos channels, and everybody in the back row experiences everything from the front Atmos channels.

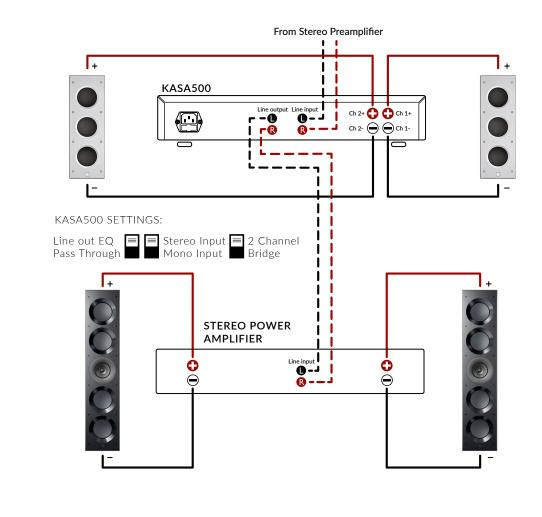


HIBU **HKEF** Listen and believe

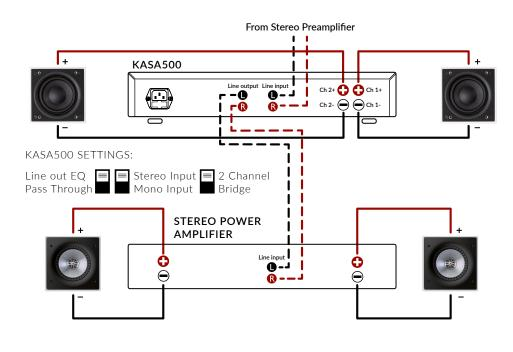
Architectural Speakers

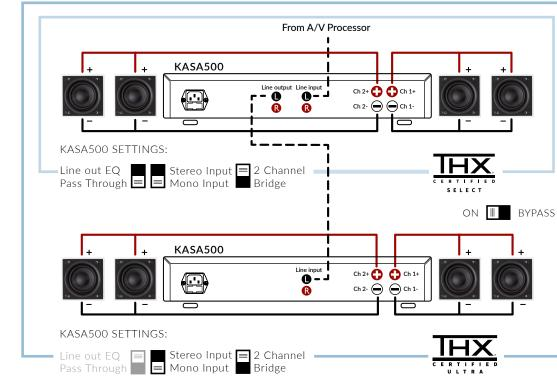
2023

HIGH END SUB/SAT SYSTEM



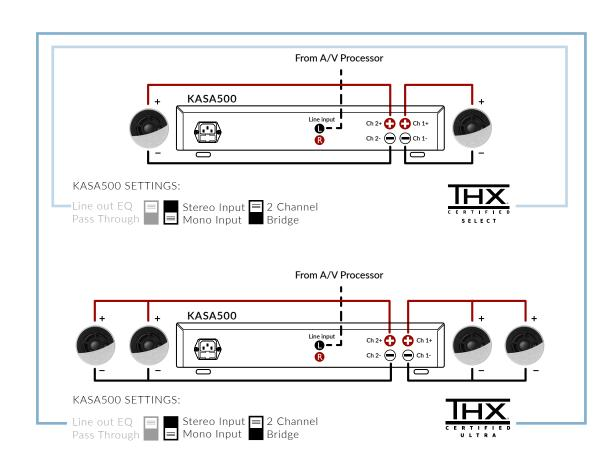
HIGH OUTPUT ACTIVE SUB/SAT SYSTEM





Ci200QSb-THX - THX CERTIFIED SELECT/ ULTRA

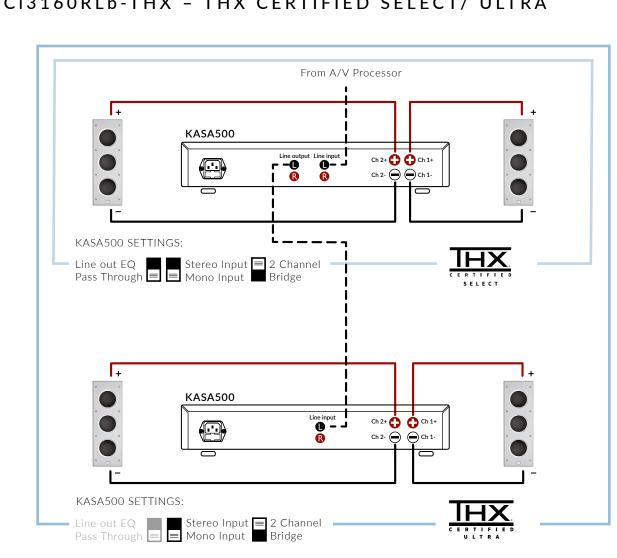
Ci250QSb-THX - THX CERTIFIED SELECT/ ULTRA



THX® CERTIFIED SUBWOOFERS

Three KEF Architectural subwoofers models, when combined with the KASA500 Audio System Amplifier, deliver THX® certified bass performance. For THX® Certified Select (rooms up to 2000 cubic feet), one KASA500 is used, whilst two KASA500 are needed for THX® Certified Ultra (rooms up to 3,000 cubic feet). The diagrams below show the number of subwoofers required, as well as the wiring and KASA500 settings.

Ci3160RLb-THX - THX CERTIFIED SELECT/ ULTRA

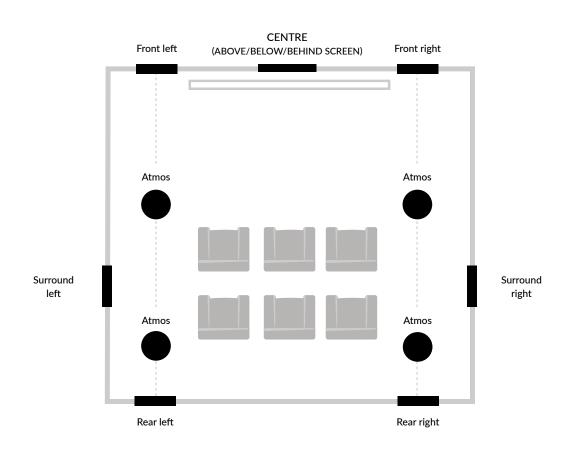


RECOMMENDED HOME THEATRE

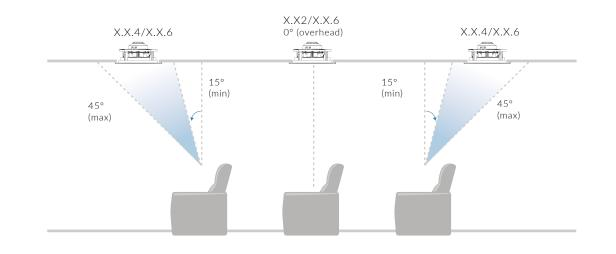
SPEAKER PLACEMENT

Due to the impressive off-axis response of Uni-Q, KEF recommends slightly different speaker placement for home theatre, designed to cover the whole listening area rather than cater for one single position (or provide subpar sound for all positions).

Front speakers should be positioned as wide as the seating area (with clearance from the side walls). The rear, as well as any Atmos channel speakers, should be positioned in line with the front speakers. Surround speakers should be positioned in line with, or just behind the Main Listening Position. Both Surround and Rear speakers should be positioned above ear height to assist in diffusing ambient sounds throughout the room.



For Dolby Atmos, it is important for the overhead speakers to be positioned correctly, so that they work with the other speakers to faithfully deliver the sound effects. KEF recommends the following placement, measured from the side profile of the Main Listening Position, and still in line with the Front speakers. Note the configurations for the number of overhead speakers being used. Measure directly overhead from the middle of the listening area, front Atmos speakers from the front row, and rear Atmos speakers from the rear row.



	Tall Rectangle		Rectangle		Square				Round					
Woofer	5 x 160mm (5 x 6.5in.)	3 x 160mm (3 x 6.5in.)	4 x 100mm (4 x 4in.)	200mm (8in.)	160mm (6.5in.)	200mm (8in.)	160mm (6.5in.) T Series 115mm (4.5in.)	130mm (5.25in.)	100mm (4in.)	250mm (10in.)	200mm (8in.)	160 mm (6.5in.) T Series 115mm (4.5in.)	130mm (5.25in.)	75mm (3in.)
Cut-out	1052 x 209mm (41.42 x 8.23in.)	660 x 209mm (25.98 x 8.23in.)	476 x 114mm (18.74 x 4.49in.)	334 x 238mm (13.15 x 9.37in.)	274 x 194mm (10.79 x 7.64in.)	238 x 238mm (9.37 x 9.37in.)	194 x 194mm (7.64 x 7.64in.)	158 x 158mm (6.22 x 6.22in.)	112 x 112mm (4.41 x 4.41in.)	Ø 300mm (11.81in.)	Ø240mm (Ø9.45in.)	Ø196mm (Ø7.71 n.)	Ø158mm (Ø6.22in.)	Ø118mm (Ø4.65in.)
Ci-Reference Extreme Home Theatre	Ci5160REFM-THX	THX Ci3160REFM-THX												
Ci-R Series Extreme Home Theatre	Ci5160RLM-THX	Subwoofer IHX IHX Ci3160RLM-THX Ci3160RLb-THX Ci3160RLb-THX Ci3160RLb-THX				THX. Ci200RS-THX				Subwoofer IHX IHX Ci250RRb-THX KASA500 required>	THX Ci200RR-THX	THX. Ci160RR-THX		
Ci-Q Series			THX. Ci4100QL-THX	Ci200QL	Ci160QL	Subwoofer IHX Ci200Qsb-THX Ci200Qs <kasa500 recommended=""></kasa500>	Ci160QS	Flush Mount Citagogs Citagogs Citagogsfi	Soundlight Ci100QS		Ci200QR	Ci160QR	Flush Mount Ci130QR Ci130QRfl	Soundlight Ci100.2QR
Ci-C Series					Ci160.2CL		Dual Stereo Ci160CSDS Ci160.2CS	Ci130.2CS			Ci200.2CR	Dual Stereo Ci160CRds Ci160.2CR	Ci130.2CR	
Ci-E Series							Ci160ES				Ci200ER	Ci160ER	Ci130ER	
Ci-T Series							Extremely Low Profile Ci160TS				Subwoofer Extremely Low Profile Ci200TRb <kasa500 recommended=""></kasa500>	Extremely Low Profile Ci160TR		
Rough-in Frame	RIF5160L	RIF3160L	RIF4100L	RIF200L	RIF160L	RIF200S	RIF160S	RIF130S	RIF100S	RIF250R	RIF200R	RIF160R	RIF130R	RIF100R
Rear Enclosure	N/A	N/A	N/A	RNC200L	RNC160L	RNC2005 Excluding Ci200RS-THX & Ci200QSb-THX	RNC160S	RNC130S	RNC100S	N/A	RNC200R Excluding Ci200RR-THX	RNC160R	RNC130R	RNC100R

OUTDOOR 160 mm 130 mm Woofer (6.5 in.) (5.25 in.) 300 x 226 x 263.5 mm 262 x 197 x 235 mm Dimensions (11.8 x 9 x 10.37 in.) (10.3 x 7.75 x 9.25 in.) l x W x D) White/Black White/Black /ENTURA Ventura 6 Ventura 5 AMPLIFIERS AND ACCESSORIES AMPLIFICATION KASA500 KASA500 is a powerful 2x250W Class D stereo amplifier. With powerful, bespoke DSP utilizing KEF's propriety iBX technology that extends the bass depth dynamically, KASA500 unlocks the full potential of the driver's power at any listening level. Custom EQ settings optimise the performance of KEF subwoofers into any installation, and limitless system configurations are possible through the inclusion of high-level speaker and line level inputs, plus signal pass-through with full range or adjustable high pass operation. Rackmount ears included. ACCESSORIES teel Rough-in Frames Steel Rear Enclosures CiTR-SM See table for product code) (See table for product code) Stereo to mono adaptor. Allows Metal Rear Enclosures (back Rough-in Frames (new any KEF Ci product to play two boxes) are available for most channels (stereo) from a single onstruction brackets) are used with in-wall and in-ceiling models of KEF architectural speaker. Can be mounted near speakers and are available speakers. Installed during speaker or equipment. the pre-wiring of a new for most models. Installed during the pre-wiring of a new construction installation they construction installation, they provide a sealed enclosure for allow the installer to reserve the loudspeaker and reduce the space in the wall or ceiling sound transmission to the room and simplify cutting the perfect behind the speaker. hole size. SPEAKER NOMENCLATURE Ci 250 R R M-THX EXAMPLE - Ci 250 RRM-THX SPECIAL APPLICATION Dual Stereo Subwoofer THX Metamaterial Flush Mount Absorption approved Technology SHAPE Round Rectangle Square RANGE NAME

FEATURES



UNI-Q®

Uni-Q technology is the building block of KEF's signature sound. Uni-Q technology places the tweeter precisely at the acoustic centre of the bass/midrange cone, so both act together as a single point source to disperse sound evenly throughout the room. The result is the elimination of the limited 'sweet spot', allowing everybody sitting at different spots in the room to experience and enjoy the same natural, detailed sound.



METAMATERIAL ABSORPTION TECHNOLOGY (MAT™)

A truly revolutionary tool in the KEF acoustic armoury, MAT™ is a highly complex maze-like structure that absorbs 99% of unwanted sound from the rear of the tweeter, eliminating the resulting distortion and providing purer, more natural sound.



CAVITY RADIATION CONTROL (CRC)

Cavity Radiation Control is a unique open-back midrange with acoustically absorptive foam design that eliminates both midrange dips and significant levels of distortion that are typically found in other coaxial three-way designs. CRC is critical to delivering a full, detailed and engaging performance, unprecedented in this format.

drama and emotional intensity of true theatre sound quality.



THX[®] CERTIFIED KEF Extreme Home Theatre products are certified to various THX $^{\!\mathbb{R}}$ levels - Select, Ultra and the awe-inspiring Dominus designations. Any system crafted from these loudspeakers delivers KEF's own jaw-dropping acoustic capabilities, with all the



WEATHERPROOF

On the patio, by the pool, or on a yacht, the KEF Ventura Series outdoor speakers let customers enjoy music without compromise. Engineered to IP65 standards, these rugged, hard-wearing speakers can withstand even the most extreme weather conditions. All KEF round and square architectural models can also be used outside when installed under protected areas of the home, thanks to their IP64 certification and UV treated plastics.





EXTREMELY LOW PROFILE

KEF's incredible Ci-T Series is designed for delivering the highest quality sound when mounting depth is at an absolute premium. Even with a mounting depth of only 36mm, the Ci-T Series speakers still deliver exceptional KEF sound quality.

no bezel makes these loudspeakers both easy to install and

KEF speaker is present is the natural, room-filling sound.

satisfyingly frameless when in place. In fact, the only hint that a





DUAL STEREO

REF

Reference

T Series

For areas with space for only one speaker, KEF's Ci Series Dual Stereo model plays left and right channels from a single unit containing twin tweeters and a dual voice coil woofer.

R Series

C Series

WOOFER SIZE (MM) CUSTOM INSTALLATION Q


Q Series

E Series



SOUNDLIGHT

As discreet as LED downlights, KEF's tiny Soundlight gives you big speaker performance with outstanding sound coverage, thanks to Uni-Q's exceptionally wide dispersion.



virtually no shadow, while the bayonet style construction ensures a tight fit and seal, even when installed on an uneven surface.





*KEF Ci subwoofer requires the KASA500 subwoofer amplifier. ** THX® Certified Ultra requires 4 x Ci3160RLb-THX or 4 pairs x Ci200QSb-THX used with 2 x KASA500. *** THX® Certified Select requires 2 x Ci3160RLb-THX or 2 pairs x Ci200QSb-THX used with 1 x KASA500.

† Not all accessories and finishes are available in all markets, contact your local dealer for specific range details. THX and the THX Logo are the property of THX Ltd., registered in the U.S. and other countries. KEF reserves the right, in line with continuing research and development, to amend or change specifications. E&OE.