SURFACES



LOGAN

SURFACES

COMMERCIAL

Whether you're looking for tiles for your home or business, Logan is the perfect option for you.

# LOGAN



VITL | Logan Medium Gray 10" x 24" Half Hex

### Colors



LOGAN White



LOGAN Light Gray



LOGAN Cream




LOGAN Medium Gray

SURFACES

# LOGAN

Story has always been important to us. It is what has driven us from the very beginning and it is what continues to inspire us today. Our story begins with porcelain tiles, surfaces that are both technically excellent and beautifully satisfying to the eye. Logan is a testament to our commitment to creating products that are both functional and aesthetic.

The Logan collection from VITL, inspired by the look of the natural grey Terrazzo compositions. A classic midcentury terrazzo reinvented for contemporary spaces, in a palette of four neutral colors ideal for contemporary interiors. A collage of organically shaped segments deliver the aesthetic, the texture and the tonality that defined an era.









Frost Resistant




≤33%






### White



### Shapes & Sizes




32" x 32" Rectified Matte 11.5mm



12" x 24" Rectified Matte 8.4mm

### Mosaic



10" x 24" Half Hex Rectified Matte 8.4mm



2" x 2" Mosaic Matte 8.4mm

### Trim

### 3" x 24" Bullnose 8.4mm







### Cream



### Shapes & Sizes



32" x 32" Rectified Matte 11.5mm



12" x 24" Rectified Matte 8.4mm

### Trim

### 3" x 24" Bullnose 8.4mm

### Mosaic



10" x 24" Half Hex Rectified Matte 8.4mm



2" x 2" Mosaic Matte 8.4mm







Frost Resistant




Recommend an offset pattern ≤33%





## Light Gray



### Shapes & Sizes




32" x 32" Rectified Matte 11.5mm




12" x 24" Rectified Matte 8.4mm

Trim

## Mosaic



10" x 24" Half Hex Rectified Matte 8.4mm



2" x 2" Mosaic Matte 8.4mm




### 3" x 24" Bullnose 8.4mm








### Medium Gray



### Shapes & Sizes




32" x 32" Rectified Matte 11.5mm




12" x 24" Rectified Matte 8.4mm

Trim

### Mosaic



10" x 24" Half Hex Rectified Matte 8.4mm



2" x 2" Mosaic Matte 8.4mm

### and the second secon

3" x 24" Bullnose 8.4mm





Variation





offset pattern ≤33%





D A IS -10

VITL | Logan Cream 32" x 32"








### SIZES

32" x 32" Rectified Matte 11.5mm



VTL LGWH - White VTL LGCR- Cream VTL LGLG - Light Gray VTL LGMG - Medium Gray

### TRIM

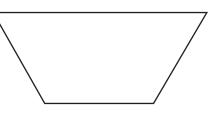
12" x 24" Rectified Matte 8.4mm




VTL LGWH - White VTL LGCR- Cream VTL LGLG - Light Gray VTL LGMG - Medium Gray

### MOSAIC

10" x 24" Half Hex Rectified Matte 8.4mm



VTL LGWH - White VTL LGCR- Cream VTL LGLG - Light Gray VTL LGMG - Medium Gray 2" x 2" Mosaic Matte 8.4mm



VTL LGWH - White VTL LGCR- Cream VTL LGLG - Light Gray VTL LGMG - Medium Gray

3" x 24" Bullnose VTL LGWH - White VTL LGCR- Cream VTL LGLG - Light Gray VTL LGMG - Medium Gray

### DECORATIVE, MOSAICS & TRIM

SIZE	THICKNESS	FINISH
10" x 24" Half Hex Rectified	8.4mm	Matte
2" x 2" Mosaic Matte	8.4mm	Matte
3" x 24" Bullnose	8.4mm	Matte

### **Product Characteristics**

Breaking Strength (ASTM C648 or ISO 10545-4)	≥1600N
Chemical Resistance (ASTM C650 or ISO 10545-13)	N/A
DCOF	≥0.50
Deep Scratch Resistance - Unglazed (ISO 10545-6)	N/A
Frost Resistance (ASTM C1026 or ISO 10545-12)	Resistant
Mohs Hardness - EN101	6
Water Absorption (ASTM C373 or ISO 10545-3)	<0.5%
Certifications	Greenguard
Country of Origin	Turkey
Shade Variation Code	V3

Material Glazed Color-body Porcelain

### PORCELAIN CARE & MAINTENANCE

### **INITIAL CLEANING**

Proper cleaning after installation is essential for future maintenance. Remove excess grout using clean water and a sponge. If grout leaves behind a white haze, it can be wiped off using a clean cloth after grout has cured. Stubborn residue may require the use of a grout haze remover solution or neutral detergent. Thoroughly rinse the area with clean water and dry with a clean towel or wet vacuum.

### ROUTINE MAINTENANCE

Immediately wipe up any spills and clean the area using a damp cloth or sponge. Remove loose soil using a broom or vacuum. To remove stubborn surface debris, use a scraper or putty knife. Wipe the area with a PH-neutral and soapless cleaner. Rinse with clear water and wipe dry to prevent residue. Do not use cleaning wax, oil-based cleaners, ammonia, sealants, or products containing acid or bleach for routine maintenance. Avoid using abrasive cleaning products such as steel wool. WHEN IT MUST BE GREAT.

WHEN IT MUST BE READY.

WHEN IT MUST BE EXTRAORDINARY.

WHEN IT MATTERS MOST.

# VITL

Start your journey

Request samples.

www.vitlsurfaces.com samples@vitlsurfaces.com





