
FRONT DOOR SOLUTIONS



# A **first impression** that lasts



Stand out effortlessly with the Schlage range of entrance door hardware.

Our Schlage door hardware offers a simple selection process, enhances the style of your home, keeps it safe and even makes it smarter.

**Protect** what matters most.



### **A FIRST IMPRESSION THAT LASTS**

Trusted to secure and decorate millions of homes around the world, Schlage creates stylish, innovative door hardware solutions. Ranging from a traditional mechanical statement to a smarter connected solution, Schlage protects what matters most.



SATIN BLACK CHROME BLACK/MATTE BLACK SATIN CHROME SBC B/MB



### FINISH YOUR HOME IN STYLE

Schlage offers a variety of finishes to complement both the front door itself and the overall style of the home, allowing homeowners to freely express their individuality.






SATIN NICKEL SNP

SCP

SATIN STAINLESS STEEL SSS



SILVER







### STRIKING AND VERSATILE, BRIDGING **MODERN STYLES WITH SMART** TECHNOLOGY

Schlage connected smart locks combine innovative technology with modern sleek designs, providing your home with the convenience of keyless simplicity. Pair your Schlage electronic lock with our stylish range of grand pull handles and entrance sets for a smarter and bolder first impression.

# Electronic



# Schlage **Encode**<sup>™</sup>

#### MAKING HOMES SMARTER

The revolutionary Schlage Encode™ Smart Wi-Fi Deadbolt connects directly to your home Wi-Fi. There's no need to purchase an extra accessory or hub to control your lock from anywhere, making it easy and intuitive to use.

Simply pair your lock with the Schlage Home app on your smartphone to lock and unlock your door from anywhere. You specify who has access and when by setting up to 100 codes, or send virtual keys to trusted friends, family or guests via text or email. Receive notifications when your lock has been accessed.

Total control and peace of mind at your fingertips.



ENCODE (SNP) SRE60121



ENCODE (BLACK) SRE60120

#### FEATURES

#### - Graded best in Security, Durability and Finish

- (BHMA Grading System) - Built in Wi-Fi for remote access and control
- Fingerprint resistant Illuminated touch screen
- Built-in alarm
- Auto locking - Low battery notifications
- Schlage C5 cylinder
- 4 x AA alkaline batteries included
- 2.4 GHz Wi-Fi technology
- works with Hey Google



ACCESS

or virtual assistants

- 100 PIN code capacity











- Access by PIN, Schlage Home app, key,

- User codes can be set up as permanent, temporary or recurring access
- Works with Amazon Alexa and Google Assistant

#### DOOR SPECIFICATIONS

- 54mm hole preparation easy to retrofit
- 60mm or 70mm backset (adjustable)
- 35mm to 46mm door thickness
- Extension kit available for 47mm to 64mm
- WARRANTY
- 3 years electronic warranty
- Limited lifetime mechanical warranty

Schlage Encode 🔴 B 🌕 SNP



# Schlage Artus

#### NARROW PROFILE SMART LOCK

Introducing the sleek Schlage Artus Smart Lock, designed with versatility to suit various door profiles. The Schlage Artus is the perfect blend of advanced technology with a modern design, offering you the ultimate security and convenience for your home.

The Schlage Artus seamlessly integrates with the Schlage Breeze app, to easily manage and monitor your lock. Retrofit from an existing mechanical solution for a seamless digital solution.

Say goodbye to lost keys and forgotten combinations!



#### ARTUS SMART ENTRY LEVER SET (SNP) Furniture only: SREARTSNF 30mm: SREART30SNP\* 40mm: SREART40SNP\* 60mm: SREART60SNP\*



#### ARTUS SMART ENTRY LEVER SET (BLACK)

30mm: SREART30MB\* 40mm: SREART40MB\* 60mm: SREART60MB\*

or virtual assistants

ACCESS

#### FEATURES

- Weather resistant (tested to IP66)
- Made from 304 grade Stainless Steel - Disability compliant lever
- Backlit touch screen - Built-in alarm
- Auto locking and passage mode - Low battery notifications
- Random PIN number function protects your entry code
- 4 x AA alkaline batteries included



\* Product codes include mortice lock





Furniture only: SREARTMB

- Access by PIN, Schlage Breeze app, key,

- Up to 150 PIN code and 200 key tag capacity

- User codes can be set up as permanent,

temporary or recurring access

#### DOOR SPECIFICATIONS

- 30mm, 40mm or 60mm backset options available - 35mm to 60mm door thickness

WARRANTY

- 2 years mechanical and electronic warranty

- Remote access available with Schlage Wi-Fi Bridge BZ100 (sold separately)

- Works with Amazon Alexa and Google Assistant

Schlage Artus Smart Entry Lever Set B SNP

### ELECTRONIC

9



# Schlage Resolute

### **SMART MORTICE LOCK**

A smart look with smart technology, the Schlage Resolute is sure to impress the neighbours! For keyless simplicity and peace of mind, the Schlage Resolute is easy to operate, features Bluetooth technology and advanced security options.

Its wide profile makes it perfect for retrofitting and modernising outdated hardware, for a seamless smart solution with mortice locking.

Simplify your life with Schlage Resolute and make keyless living a breeze!



RESOLUTE SMART MORTICE LOCK SET (SILVER) SRERES60SE\*



virtual assistants

ACCESS

#### FEATURES

- Weather resistant (tested to IP66)
- Made from 304 grade Stainless Steel
- Backlit touch screen
- Built-in alarm
- Auto locking, passage mode and privacy toggle temporary or recurring access - Low battery notifications
- Random PIN number function protects your
- entry code
- 4 x AA alkaline batteries included

\* Product codes include mortice lock









#### RESOLUTE SMART MORTICE LOCK SET (BLACK)

SRERES60MB

- Access by PIN, Schlage Breeze app, key, or

- Up to 150 PIN code and 200 key tag capacity

- User codes can be set up as permanent,

- Remote access available with Schlage Wi-Fi

Bridge BZ100 (sold separately)

- Works with Amazon Alexa and Google Assistant

#### DOOR SPECIFICATIONS

- 60mm backset (or 70mm retrofit options available) - 35mm to 70mm door thickness

WARRANTY

- 2 years mechanical and electronic warranty

Schlage Resolute Smart Mortice Lock Set

### ELECTRONIC



# Schlage **Ease**<sup>™</sup>

### **STYLED FOR THE SMARTER** FAMILY HOME

The Schlage Ease<sup>™</sup> range offers a stylish lock packed with modern functions the whole family can enjoy.

Consider the sleek design of the Schlage Ease<sup>™</sup> S1 Smart Deadbolt or the convenient Schlage Ease<sup>™</sup> S2 Smart Entry Lock with built-in lever, providing you and your family convenience and security for safer living.

Simple to program storing up to 20 access codes. Pair your lock with the Schlage Abode app on your smartphone to unlock your door and provide access to friends and family at the touch of a button.

Go keyless, for a smarter way of living.



EASE S1 SMART DEADBOLT SREEAS1C5BL



#### EASE S2 SMART ENTRY LOCK SREEAS2C5BI

#### FEATURES

- Backlit touch screen
- Built-in alarm - Auto locking
- Low battery notifications - Schlage C5 cylinder - Can be keyed alike to other Schlage locksets - 4 x AA alkaline batteries included

#### or virtual assistants - 20 PIN code capacity - User codes can be set up as permanent, temporary or recurring access - Remote access available with Schlage Wi-Fi Bridge AB100 (sold separately) - Works with Amazon Alexa and Google Assistant

ACCESS







- Access by PIN, Schlage Abode app, key,

#### DOOR SPECIFICATIONS

- 54mm hole preparation easy to retrofit
- 60mm or 70mm backset (adjustable)
- 33mm to 50mm door thickness

#### WARRANTY

- 2 years mechanical and electronic warranty

Schlage Ease S1 Smart Deadbolt and S2 Smart Entry Lock

13

### SCHLAGE ELECTRONIC SELECTOR CHART

	Schlage Encode <sup>™</sup>	Schlage Artus Smart Entry Lever	Schlage Resolute Smart Mortice Lock
			8000000 1 2 3 4 5 6 7 8 9 * 0 0
Key benefit	Use Schlage Home for easy setup and control with iOS and Android smartphones	Use Schlage Breeze for easy setup and control with iOS and Android smartphones Contains built-in lever	Use Schlage Breeze for easy setup and control with iOS and Android smartphones Contains built-in lever
Sharing access	Use Schlage Home app to manage access codes and share virtual keys	Use Schlage Breeze app to manage access codes and share virtual keys	Use Schlage Breeze app to manage access codes and share virtual keys
Remote access	Built-in Wi-Fi provides remote access – no additional accessories required	Remote access with the Schlage Wi-Fi Bridge (BZ100)	Remote access with the Schlage Wi-Fi Bridge (BZ100)
Voice assistants	Amazon Alexa Google Assistant	Amazon Alexa Google Assistant	Amazon Alexa Google Assistant
Access codes	100	Keypad: 150 Key tag: Up to 200	Keypad: 150 Key tag: Up to 200
Advanced security	Built-in alarm	Built-in alarm Random PIN number protection	Built-in alarm Random PIN number protection
Auto locking	Yes	Yes	Yes
Durability	Graded best in Security, Durability and Finish (BHMA Grading System)	IP66 rain and dust resistant	IP66 rain and dust resistant
Available finishes	Satin Nickel Plate and Black	Satin Nickel Plate and Black	Silver and Black
Warranty* - Mechanical - Electronic	Limited lifetime 3 years	2 years 2 years	2 years 2 years

Schlage Ease<sup>™</sup> S1 Deadbolt Schlage Ease<sup>™</sup> S2 Entry Lock Use Schlage Abode for Use Schlage Abode for easy setup and control with easy setup and control with iOS and Android smartphones iOS and Android smartphones Contains built-in lever Use Schlage Abode app to manage Use Schlage Abode app to manage access codes and share virtual keys access codes and share virtual keys Remote access with the Remote access with the Schlage Wi-Fi Bridge (AB100) Schlage Wi-Fi Bridge (AB100) Amazon Alexa Amazon Alexa Google Assistant Google Assistant 20 20 Built-in alarm Built-in alarm Random PIN number protection Random PIN number protection Yes Yes IP54 rain and dust resistant IP54 rain and dust resistant Black Black 2 years 2 years 2 years 2 years

\* For the finish warranty, refer to our website allegion.co.nz/finisheswarranty







### Schlage Electronic Entrance Sets

BLACK



Smart deadbolt sets consist of Schlage Encode™ Smart Wi-Fi Deadbolt or Schlage Ease™ S1 Smart Deadbolt, pull handles, and thumb turn or roller latch (applicable sets only). Satin Black Chrome (Andor, Trento, Turin and Corfu) pull handles are made from 316L marine grade stainless steel with a high-quality electroplated finish; Matte Black (Oblong) pull handle is made from 304 stainless steel with a black powder coated finish, (Century Latitude) is made from solid forged brass, with a black powder coated finish.

#### ELECTRONIC





TURIN ENCODE Turn: SRS63-600SBC Roller: SRS63-600RSBC CORFU ENCODE Turn: SRS67-600SBC Roller: SRS67-600RSBC







CENTURY/LATITUDE ENCODE SRS60MB

#### ROLLER LATCH

If you prefer a minimalistic look, you can opt for the roller latch set (without turn). Roller latch is concealed in door frame.




SBC Oblong pull handle MB Schlage Encode, Schlage Ease, and Century/Latitude B





## Schlage Electronic Entrance Sets

CLASSIC



Smart deadbolt sets consist of Schlage Encode™ Smart Wi-Fi Deadbolt, pull handles, and thumb turn or roller latch (applicable sets only). Satin Stainless Steel (Verta, Andor, Trento, Turin, Corfu and Oblong) pull handles are made from 316L marine grade stainless steel, Satin Nickel Plate (Century Latitude) is made from solid forged brass.







TRENTO ENCODE Turn: SRS64-620SSS Roller: SRS64-620RSSS TURIN ENCODE Turn: SRS63-600SSS Roller: SRS63-600RSSS



#### ROLLER LATCH

If you prefer a minimalistic look, you can opt for the roller latch set (without turn). Roller latch is concealed in door frame.





# Mechanical

### SUBTLE LUSTRE IS EDGY AND ALLURING, BUT NEVER GRANDIOSE

The timeless and graceful look of a mechanical entrance solution provides that European feel, blending form with function to complement the style of your home. The Schlage range of mechanical entrance solutions offers grand pull handle designs, elegant entrance sets, deadbolts and turns. Sophistication at your fingertips.

### Schlage Mechanical Entrance Sets

BLACK



#### MECHANICAL



CORFU SRS17-600SBC

### Schlage Mechanical Entrance Sets

CLASSIC







TRENTO SRS14-620SSS

TURIN SRS13-600SSS



BOSTON RBENTGSS





# For more than a century, Schlage has helped protect what matters most – peace of mind.

Trusted in over 40 million homes, we strive to enhance everyday life by delivering door hardware and access control solutions focused on reliable experiences, modern simplicity, thoughtful innovation, and a dedication to craftsmanship. Where some see just a door, we see an opportunity to help turn a home into a haven.

Trust your home to Schlage.

ALLEGION (NEW ZEALAND) LIMITED

 Freephone
 0800 477 869

 Email
 nzinfo@allegion.com

 www.allegion.co.nz

#### ABOUT ALLEGION™

Allegion (NYSE: ALLE) is a global pioneer in seamless access, with leading brands like CISA®, Interflex®, LCN®, Schlage®, SimonsVoss® and Von Duprin®. Focusing on security around the door and adjacent areas, Allegion secures people and assets with a range of solutions for homes, businesses, schools and institutions.

For more, visit www.allegion.co.nz



Amazon, Alexa and all related logos are trademarks of Amazon.com, Inc. or its affiliates. Google is a trademark of Google LLC.