

# Pull & Discover Activity Elephant™

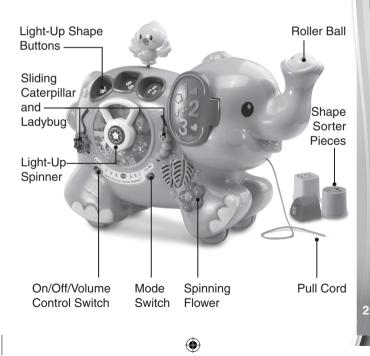


91-003341-004 (48)



# **INTRODUCTION**

Thank you for purchasing the VTech® Pull & Discover Activity Elephant™. Turn the light-up spinner and the elephant will introduce animals through fun phrases and sounds, or press the light-up buttons to learn about colors, shapes and numbers. Then, pull the elephant to hear music and watch his ears flap!



505800 IM.indd 2 03/27/2017 11:06:57

# INCLUDED IN THIS PACKAGE

- One Pull & Discover Activity Elephant™
- Three shape sorter pieces
- · One parent's guide

WARNING: All packing materials, such as tape, plastic

sheets, packaging locks, removable tags, cable ties and packaging screws are not part of this toy, and should be discarded for your child's safety.

ATTENTION: Pour la sécurité de votre enfant, débarrassez-

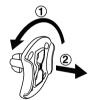
vous de tous les produits d'emballage tels que rubans adhésifs, feuilles de plastique, attaches, étiquettes et vis d'emballage. Ils ne font pas

partie du jouet.

NOTE: Please keep this parent's guide as it contains

important information.

# Unlock the packaging locks:

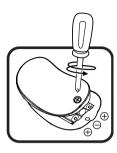


- ① Rotate the packaging locks 90 degrees counter-clockwise.
- (2) Pull out the packaging locks.

# **GETTING STARTED**

### **BATTERY INSTALLATION**

- Make sure the unit is turned OFF.
- Locate the battery cover on the bottom of the unit. Use a coin or a screwdriver to loosen the screw.
- 3. Install 3 new AAA (AM-4/LR03) batteries following the diagram inside the battery box. (The use of new alkaline batteries is recommended for maximum performance.)
- 4. Replace the battery cover and tighten the screw to secure



### **BATTERY NOTICE**

- Use new alkaline batteries for maximum performance.
- Use only batteries of the same or equivalent type as recommended.
- Do not mix different types of batteries: alkaline, standard (carbonzinc) or rechargeable, or new and used batteries.
- Do not use damaged batteries.
- Insert batteries with the correct polarity.
- · Do not short-circuit the battery terminals.
- · Remove exhausted batteries from the toy.
- · Remove batteries during long periods of non-use.
- · Do not dispose of batteries in fire.
- Do not charge non-rechargeable batteries.
- Remove rechargeable batteries from the toy before charging (if removable).
- Rechargeable batteries are only to be charged under adult supervision.



# **PRODUCT FEATURES**

# 1. On/Off/Volume Control Switch

To turn the unit ON, slide the On/Off/
Volume Control Switch to the Low
Volume (■))) or High Volume (■)))
position. To turn the unit OFF, slide the
On/Off/Volume Control Switch to the
OFF (●) position.



### 2. Mode Switch

 $\bigoplus$ 

Slide the **Mode Switch** to choose either Explore Mode (P) or Music Mode (A.). You will hear a song, a phrase and a sound.



 $\bigcirc$ 

### 3. Automatic Shut Off

To preserve battery life, the **Pull & Discover Activity Elephant**™ will automatically power down after approximately one minute without input. The unit can be turned on again by pressing any button or twisting the light-up spinner.

NOTE: If the unit powers down while playing, we suggest changing the batteries.

# **ACTIVITIES**

## 1. Light-Up Spinner

In Explore Mode, turn the **Light-Up Spinner** to an animal to learn animal names, sounds and fun characteristics, and to be asked simple questions. In Music Mode, turn the light-up spinner to hear piano sounds, or stop on an animal to hear playful animal sounds, phrases and short tunes. Turn the dial continuously past all six of the animals to hear a melody. The lights will flash with the sounds.



# 2. Light-Up Shape Buttons

Press the **Light-Up Shape Buttons** to learn numbers, colors, shapes and insect names in Explore Mode. In Music Mode you will hear melodies, phrases and short tunes. When a melody is playing, turn the light-up spinner to hear a fun sound play over the melody.



6

### 3. Motion Sensor

Push or pull the elephant to see the ears flap and hear fun sounds, a song or a phrase. The lights will flash with the sounds.



# **SONG LYRICS**

### SONG 1

I'm an elephant, big and strong, I have a trunk that's very long.

### SONG 2

Hello friend, come and play,
We can sing and dance all day,
With a knick-knack paddy-wack, get ready to groove,
Music makes me want to move!

### SONG 3

I am walking through the jungle, the jungle, the jungle.
I am walking through the jungle, there's lots for me to see!

# **MELODY LIST**

- 1. The Wheels on the Bus
- 2. Alouette
- 3. London Bridge
- 4. Clementine
- 5. Here We Go Round the Mulberry Bush
- 6. A-Tisket, A-Tasket
- 7. Down By the Riverside
- 8. Boys and Girls Go Out to Play
- 9. Froggy Went A Courtin'
- 10. Farmer in the Dell
- 11. Glow Worm
- 12. Ring Around the Rosy
- 13. Good Morning Merry Sunshine
- 14. Yankee Doodle
- 15. Skip to My Lou



# **CARE & MAINTENANCE**

- 1. Keep the unit clean by wiping it with a slightly damp cloth.
- Keep the unit out of direct sunlight and away from any direct heat source.
- 3. Remove the batteries when the unit will not be in use for an extended period of time.
- Do not drop the unit on hard surfaces and do not expose the unit to moisture or water.

# **TROUBLESHOOTING**

If for some reason the program/activity stops working or malfunctions, please follow these steps:

- Please turn the unit OFF.
- 2. Interrupt the power supply by removing the batteries.
- 3. Let the unit stand for a few minutes, then replace the batteries.
- 4. Turn the unit **ON**. The unit should now be ready to play again.
- If the product still does not work, replace with an entire set of new batteries.

If the problem persists, please call our Consumer Services Department at 1-800-521-2010 in the U.S. or 1-877-352-8697 in Canada, or by going to our website at vtechkids.com and filling out our Contact Us form located under the Customer Support link. A service representative will be happy to help you.

8

### IMPORTANT NOTE:

Creating and developing VTech® products is accompanied by a responsibility that we at VTech® take very seriously. We make every effort to ensure the accuracy of the information, which forms the value of our products. However, errors sometimes can occur. It is important for you to know that we stand behind our products and encourage you to call our Consumer Services Department at 1-800-521-2010 in the U.S. or 1-877-352-8697 in Canada, or by going to our website at vtechkids.com and filling out our Contact Us form located under the Customer Support link with any problems and/or suggestions that you might have. A service representative will be happy to help you.

### Note:

This equipment has been tested and found to comply with the limits for a Class B digital device, pursuant to Part 15 of the FCC Rules. These limits are designed to provide reasonable protection against harmful interference in a residential installation. This equipment generates, uses and can radiate radio frequency energy and, if not installed and used in accordance with the instructions, may cause harmful interference to radio communications. However, there is no guarantee that interference will not occur in a particular installation. If this equipment does cause harmful interference to radio or television reception, which can be determined by turning the equipment off and on, the user is encouraged to try to correct the interference by one or more of the following measures:

**(** 

- · Reorient or relocate the receiving antenna.
- Increase the separation between the equipment and receiver.
- Connect the equipment into an outlet on a circuit different from that to which the receiver is connected.
- Consult the dealer or an experienced radio/TV technician for help.

THIS DEVICE COMPLIES WITH PART 15 OF THE FCC RULES. OPERATION IS SUBJECT TO THE FOLLOWING TWO CONDITIONS: (1) THIS DEVICE MAY NOT CAUSE HARMFUL INTERFERENCE, AND (2) THIS DEVICE MUST ACCEPT ANY INTERFERENCE RECEIVED, INCLUDING INTERFERENCE THAT MAY CAUSE UNDESIRED OPERATION.

CAN ICES-3 (B)/NMB-3(B)

Caution: Changes or modifications not expressly approved by the party responsible for compliance could void the user's authority to operate the equipment.

505800 IM.indd 10 03/27/2017 11:07:05



# **PRODUCT WARRANTY**

This Warranty is applicable only to the original purchaser, is non-transferable and applies only to "VTech" products or parts. This product is covered by a 3-month Warranty from the original purchase date, under normal use and service.

against defective workmanship and materials. This Warranty does not apply to (a) consumable parts, such as batteries; (b) cosmetic damage, including but not limited to scratches and dents; (c) damage caused by use with non-VTech products; (d) damage caused by accident, misuse, unreasonable use, immersion in water, neglect, abuse, battery leakage, or improper installation, improper service, or other external causes; (e) damage caused by operating the product outside the permitted or intended uses described by VTech in the owner's manual; (f) a product or part that has been modified (g) defects caused by normal wear and tear or otherwise due to the normal aging of the product; or (h) if any VTech serial number has been removed or defaced.

Prior to returning a product for any reason, please notify the VTech Consumer Services Department by going to our website at vtechkids.com, filling out our Contact Us form located under the Customer Support link or calling 1-800-521-2010

If the service representative is unable to resolve the issue, you will be provided instructions on how to return the product and have it replaced under Warranty. Return of the product under Warranty must adhere to the following rules: If VTech believes that there may be a defect in the materials or workmanship of the product and can confirm the purchase date and location of the product, we will at our discretion replace the product with a new unit or product of comparable value. A replacement product or parts assumes the remaining Warranty of the original product or 30 days from the date of replacement, whichever provides longer coverage.

THIS WARRANTY AND THE REMEDIES SET FORTH ABOVE ARE EXCLUSIVE AND IN LIEU OF ALL OTHER WARRANTIES, REMEDIES AND CONDITIONS, WHETHER ORAL, WRITTEN, STATUTORY, EXPRESS OR IMPLIED. IF VTECH CANNOT LAWFULLY DISCLAIM STATUTORY OR IMPLIED WARRANTIES THEN TO THE EXTENT PERMITTED BY LAW, ALL SUCH WARRANTIES SHALL BE LIMITED TO THE DURATION OF THE EXPRESS WARRANTY AND TO THE REPLACEMENT SERVICE AS DETERMINED BY VTECH IN ITS SOLE DISCRETION.


To the extent permitted by law, VTech will not be responsible for direct, special, incidental or consequential damages resulting from any breach of Warranty.

This Warranty is not intended to persons or entities outside the United States of America. Any disputes resulting from this Warranty shall be subject to the final and conclusive determination of VTech.



505800 IM.indd 11 03/27/2017 11:07:05





# Visit our website for more information about our products, downloads, resources and more.



 $\bigcirc$ 



TM & © 2017 VTech Holdings Limited. All rights reserved. **Printed in China.** 91-003341-004 (§)

