

## WILLEMSTAD








### Colors



Ivory | VTL WLIV



Taupe | VTL WLTP



Brown | VTL WLBN

Lemon | VTL WLLE

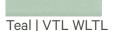
Golden | VTL WLGD




Orange | VTL WLOR

Carrot | VTL WLCR

Persimmon | VTL WLPR



Pistachio | VTL WLPS





Jungle | VTL WLJN



Apricot | VTL WLAP











Periwinkle | VTL WLPW

Seafoam | VTL WLSF

Pacific | VTL WLPC



Midnight | VTL WLMN

Burgundy | VTL WLBG







Shapes & Sizes



3" x 9" Matte













 $\circ$ 

# WILLEMSTAD

Story has always been important to us. It is what has driven us from the very beginning and it is what continues to inspire us today. Our story begins with porcelain tiles, surfaces that are both technically excellent and beautifully satisfying to the eye. Willemstad is a testament to our commitment to creating products that are both functional and aesthetic.

Every inspiration has a color and creating an inspiring pantone is the concept of Willemstad. Color with essence, meaning, history and tailored for interior design. The classic English brick is the basis of color. Surface molded by hand that has been exposed to weather over the centuries undergoes a transformation through painting. The result is a stunning color palette created with Interior Design trends in mind, sure to please Interior Designers and Architectural Professionals alike.





VITL | Eggplant, Berry and Rose, 3" x 9"

#### Field Tiles\*

SIZE	ACTUAL	THICKNESS	FINISH
3" x 9" Wall	2.56" x 9.06"	7.2 mm	Matte

#### **Product Characteristics**

TEST	MATTE	
Breaking Strength	N/A	
Chemical Resistance	Resistant	
DCOF	N/A	
Deep Scratch Resistance - Unglazed	N/A	
Frost Resistance	N/A	
Mohs Hardness - EN101	5	
Water Absorption	≤3.0%	
Certifications	N/A	
Country of Origin	N/A	
Shade Variation Code	v1	

## Material Glazed Ceramic

### **CERAMIC CARE & MAINTENANCE**

Glazed tile products should be cleaned routinely with an all-purpose, low VOC, household or commercial cleaner. The product chosen should also be grout joint cleaning compatible. The type of product may vary depending on the tile application and use. A multipurpose spray cleaner, which removes soap scum, hard water deposits and mildew designed for everyday use can be used on wall tile areas in residential baths and showers. A cotton mop, cloth, sponge, or non-metallic brush should be used to apply and agitate cleaner. Rinse the area with clean water and dry thoroughly. Routine cleaners should never contain harsh chemicals as these can damage tile. Acids can damage grout and the glazed surface of the tile. Ammonia can discolor grout.

Regular dust mopping, sweeping, or vacuuming is recommended prior to cleaning with liquid products.

Unglazed tile should be cleaned routinely with concentrated tile cleaners with a neutral pH for safe regular use. These cleaners are better suited for removing grease, oils, and normal spills from unglazed products. Again, these products will vary depending on the application, amount of traffic and the use. The product chosen should also be compatible with the grout.



ш

AC

WHEN IT MUST BE GREAT.

WHEN IT MUST BE READY.

WHEN IT MUST BE EXTRAORDINARY.

WHEN IT MATTERS MOST.



Start your journey

Request samples.

www.vitlsurfaces.com samples@vitlsurfaces.com











