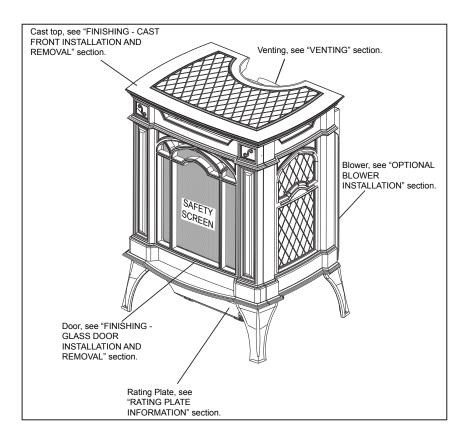


# **ARLINGTON™ DIRECT VENT GAS STOVE**

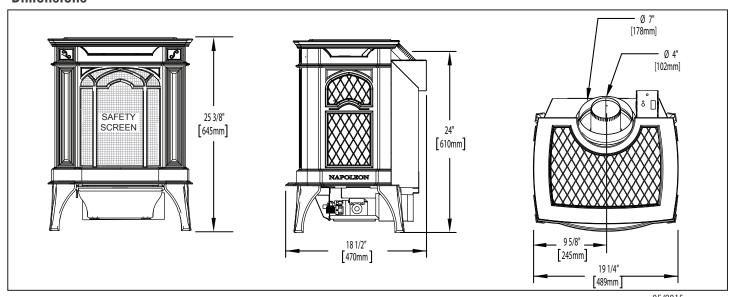
## **Specifications**

Model	BTU	Width	Height	Depth	Glass
GDS20	20,000	19 1/4	25 3/8	18 1/2	13 X 14

### **Overview**



### **Dimensions**



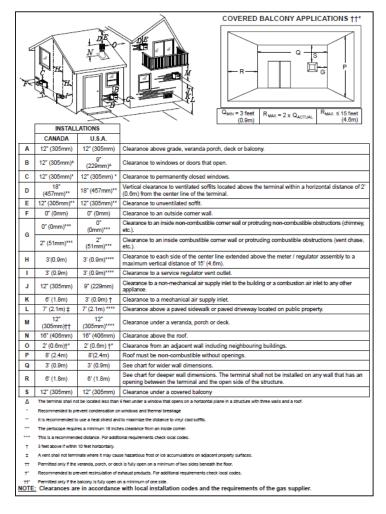
05/2015



## ARLINGTON™ DIRECT VENT GAS STOVE

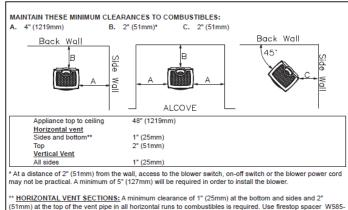
#### Clearances

#### **Vent Terminal Clearances**



Product information provided is not complete and is subject to change without notice. Please consult the installation manual for the most up to date installation information.

### **Minimum Clearance To Combustibles**



\*\* <u>VERTICAL VENT SECTIONS:</u> A minimum of 1" (25mm) all around the vent pipe on all vertical runs to combustibles is required. Use firestop spacer W500-0097 (not supplied).

### **Minimum Vertical Vent Rise**

0267 (supplied)

