




# Schlage Form Series





Clean lines, crisp edges. Sleek and sophisticated, yet imminently approachable. **A modern look with minimal styling means maximum impact.** 



The Schlage Form Series is beautifully designed contemporary door furniture manufactured in high quality satin stainless steel with a wide range of lever styles to suit all modern day interiors.



# Specifications

### MATERIAL

COSTA

- Solid stainless steel lever, US304 grade
- Zinc die cast rose

#### DOOR THICKNESS

- Latch furniture 30mm to 55mm
- Passage set 30mm to 50mm
- Privacy set 30mm to 42mm

### DOOR PREPARATION

25mm for passage and privacy

#### **FUNCTIONS**

Latch furniture, passage, privacy and dummy trim

#### ACCESSORIES

Universal rebate kit, escutcheons and thumb turns

## Features and benefits

## SLEEK DESIGN

- Through-bolt secure fixing concealed by a classic round rose design
- Built-in privacy push-button for ease of use
- Square outer rose cap option available for all lever profiles

#### FASTER, EASIER INSTALLATION

- Features QuickFix<sup>™</sup> technology install door lever in under 30 seconds\*
- All levers are non-handed
- Can be used with Schlage tubular latches or Legge 991MF mortice locks
- Alpha, Costa and Telo levers are AS 1428.1-2009 compliant

#### DURABLE CONSTRUCTION

Solid stainless steel levers and outer ring, die cast inner roses



Visit **schlage.co.nz/form** or scan the QR code for more information.

## Schlage Form Series





ALBO

Furniture Passage Privacy Dummy Trim





ANGELO

**STEFANO** 

SRL70AASS SRL71AASS SRL72AASS SRL73AASS

SSS 🥘





SRL70CTSS SRL71CTSS SRL72CTSS SRL73CTSS

SSS 🔘

SSS 📀

SRL70ALSS

SRL71ALSS

SRL72ALSS

SRL73ALSS



KANSO



SSS 🥘 SRL70KNSS SRL71KNSS SRL72KNSS SRL73KNSS



SSS 🥘 SRL70SFSS SRL71SFSS SRL72SFSS SRL73SFSS



SSS 🔵 SRL70TESS SRL71TESS SRL72TESS SRL73TESS

**AS 1428.1-2009** Compliant

Finish; SSS = Satin Stainless Steel

## SQUARE ROSE CAP

All Schlage Form levers are also available with a square rose cap which is sold separately.







TELO (SQUARE ROSE)



For speed and ease of installation the Schlage Form Series features QuickFix™ technology.

Visit allegion.co.nz/quickfix for more information.



SSS 🔵







# For more than a century, Schlage has helped protect what matters most – peace of mind.

Trusted in over 40 million homes, we strive to enhance everyday life by delivering door hardware and access control solutions focused on reliable experiences, modern simplicity, thoughtful innovation, and a dedication to craftsmanship. Where some see just a door, we see an opportunity to help turn a home into a haven.

Trust your home to Schlage.

www.schlage.co.nz

#### ALLEGION (NEW ZEALAND) LIMITED

Freephone 0800 477 869 Email nzinfo@allegion.com www.allegion.co.nz

#### ABOUT ALLEGION™

Allegion (NYSE: ALLE) is a global pioneer in seamless access, with leading brands like CISA®, Interflex®, LCN®, Schlage®, SimonsVoss® and Von Duprin®. Focusing on security around the door and adjacent areas, Allegion secures people and assets with a range of solutions for homes, businesses, schools and institutions.

For more, visit www.allegion.co.nz



VZFORM0724 | © 2024 Allegion