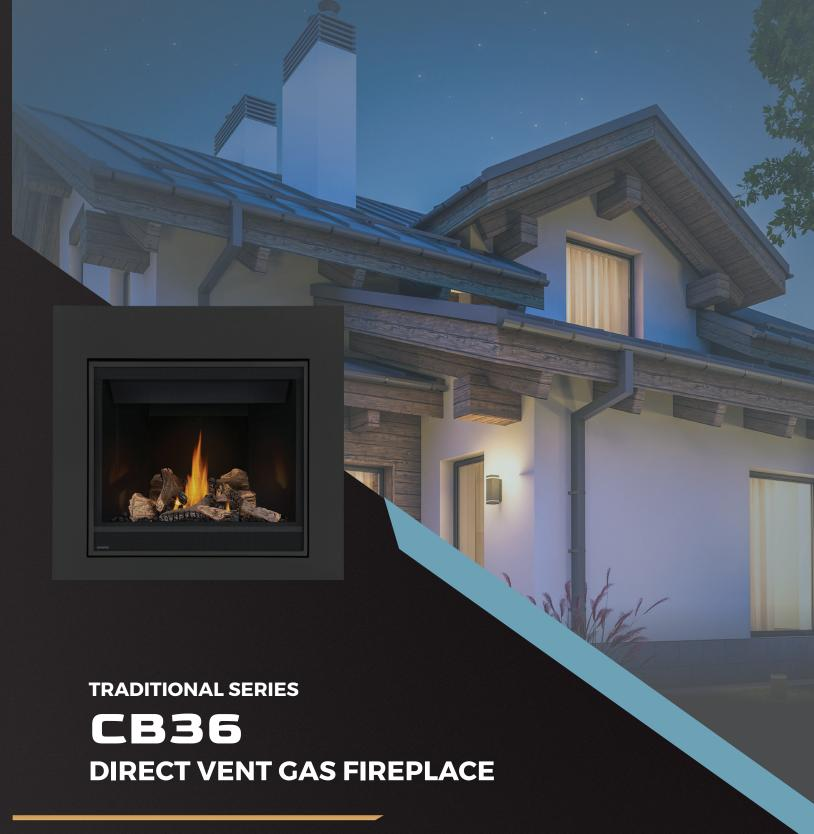


P: 1-866-820-8686 continentalcomfort.com



Consult your owner's manual for complete installation instructions, accurate framing dimensions and proper clearances to combustible material. Check all local and national building codes. All specifications are subject to change without prior notice due to on-going product improvements. Products may not be exactly as shown



Build **Quality**, Build **Confidence**. **continentalcomfort.com**



CB36

Clean Face Design

Maximizes the viewing area so the realistic flames and the hand painted $PHAZER^{TM}$ log set can be enjoyed to the fullest

Shallow Depth

Ideal for corner applications and allows for versatile installations where space is at a premium

Versatile and Flexible

Top or rear vent option allows this popular 36" fireplace to be located anywhere in the home providing comfort and ambiance. The ability to choose from a selection of brick kits (top vent only) and numerous optional media kits offer the particular homeowner freedom of design choice

FEATURES

- · 727 sq. in. viewing area
- · Standard Safety Barrier
- Improved log set and glowing ember bed are the most realistic in the industry
- Power venting available to offer even more flexible installation options
- Fuel-saving electronic ignition with battery backup system
- Top and Rear Venting
- · Will accept Rigid or Flex Venting
- Optional AMBIENT-GLOW Metal Fibers designed to enhance the glowing embers on gas fires
- · Optional remote control
- · Optional blower kit

TRIM AND FRONT OPTIONS



3" Premium Bevelled Trim



Clean Face Front



3" Trim Kit

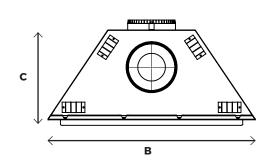
SPECIFICATIONS

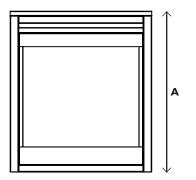
CB36

BTU's (Input)	18,000
Venting	Top or Rear* 4" / 7"
Glass Type	Tempered
Mobile Home Certified	Yes

GLASS VIEWING AREA		
Height	23 ¹¹⁄ı́ı́6"	
Width	30 ¹¹ /16"	

OVERALL UNIT			
Α	В	С	
34 %"	35"	15 ¾"	





*Finishing flange depth (The finishing flange defines the perimeter of the fireplace opening). Framing or finishing materials must NEVER encroach inside the finishing flange.





MIRRO-FLAME™ Porcelain Panel







Optional Shore Fire Kit, Beach Fire Kit, Mineral Rock Kit, Westminster™ Standard, Westminster™ Herringbone, MIRRO-FLAME™ Porcelain Panel, Newport™, Old Town Red™ Herringbone & Sandstone Brick Panel (top vent only)