UL.COM/GG UL 2818





EIA/TIA COMPLIANT

US PATENT# 7, 278, 183

SEISMIC CERTIFIED

pivoting, sectional wall cabinet is ideal for larger systems in both secured and non-secured areas



see inside for important information regarding useable depths

 Available in 17", 22", 26" and 32" overall depths with 15", 20", 24" and 30" of useable depth

- Tool-Free Quick-Mount[™] system for easy, one-person mounting of the center section to the backpan on the jobsite
- Center section rear channel accommodates slim power to save space
- · Optional minimum-clearance latch allows side-by-side or interior corner
- Reversible padlockable center section is keyed differently from optional front door for security
- 2" knockouts, 4" knockouts for Wiremold 4000® Series raceways, and knockouts for UCP Series universal connector panels on side
- Grounding/bonding stud in top and bottom of center section and backpan facilitates proper grounding and bonding of electronic equipment, as per NEBS and NEC standards

EIA compliant 19" wall mount rack shall be Middle Atlantic Products model # DWR-__-_ (refer to chart). Overall dimensions shall be 23.4" W x __" H x __" D (refer to chart). Weight capacity shall be __ lbs. Tool-Free Quick-Mount™ system enables one-person installation. Useable depth shall be ___" (refer to chart) and shall extend into the back pan 3.5". Center section and back pan shall be steel, phosphate pre-treated and finished in a black textured powder coat. Adjustable rackrail shall be constructed of 11-gauge steel with tapped 10-32 mounting holes in universal EIA spacing with black e-coat finish and marked rack spaces. Rack

shall be constructed to swing open for component cabling access, center section shall pivot for either left or

right opening. Rack shall have a rear knockout panel with 1/2", 3/4", 1", 1-1/2", 2" and 3" electrical knockouts installed in base, and a rear knockout panel with 1/2", 3/4", 1", 1-1/2", 2" and 3" electrical knockouts, and

BNC knockouts for UHF/VHF antennas installed in top. Large laser knockout on back pan shall have a 12-1/2"

x 12-1/2" cutout for electrical pull-box. Fan knockouts on top and bottom shall allow for installation of up to

four 4-1/2" fans. Rack shall have 2" knockouts, 4" knockouts for Wiremold 4000® Series raceways, and

knockouts for UCP Series universal connector panels on the side. Top, bottom and sides shall feature vertical vent pattern. DWR Series enclosures shall satisfy the 2013 CBC; 2012 IBC & ASCE 7-10 (2010 Edition) for

use in areas of high seismicity, using an assumed Site Class D soil condition with lateral force requirements

for protecting 155 lbs. of essential equipment in locations with the highest level of seismicity and top floor

or rooftop installations with an Importance factor (lp) of 1.5 when used with DWRSR-ZL Latch. DWR Series

shall be OSHPD approved for fixed equipment anchorage in California healthcare facilities. Rack shall be UL

Listed in the US and Canada to the UL-2416 (NWIN) Category when used with optional bonding kit, model #

PET-K-__. DWR Series shall meet all enclosure requirements towards PCI DSS (Payment Card Industry Data

Security Standard) Compliance. Rack shall be GREENGUARD Gold Certified. Rack shall be manufactured by an

ISO 9001 and ISO 14001 registered company. Rack shall be warrantied to be free from defects in materials

- Finished in a durable black textured powder coat
- UL listed in the US and Canada

- Front doors shall be reinforced steel, model # FD-XX (solid), VFD-XX (vented, 25% open area), LVFD-XX (vented, 64% open area), PFD-XX (plexi), (XX= # of rackspaces of DWR rack)
- Keyless Latch replaces keylock, fits front & rear doors, shall be models # LATCH
- Rear rail kit 11-gauge, 10-32 threaded, sold in pairs, hardware included, shall be model # DWR-RRXX
- Fan kits with two 4-1/2" exhaust fans, fan guards and vent blockers shall be model # DWR-FK17 (fits DWR-xx-17). DWR-FK22 (fits DWR-xx-22), Fan kits with two 6" exhaust fans, fan guards and vent blockers shall be DWR-FK6-26 (fits DWR-xx-26), DWR-FK6-32 (fits DWR-xx-32)
- Vent Blockers used to promote active thermal management, shall be model # VBK-D17 (fits DWR-XX-17), VBK-SD22 (fits DWR-XX-22), VBK-E20 (fits DWR-XX-26)
- Optional cover plate / shelf kit shall be model # DWR-CVR
- Minimum-clearance latch shall allow side-by-side or corner mounting, shall be model # DWRSR-ZL
- Optional bonding kit for UL-2416 (NWIN) compliance shall be Middle Atlantic Products PET-K-D/EWR (for backpan to center section), PET-K-D/EWRD (for backpan to center section to front door). PET-K-FD (for front door to center section). PET-K-DWRFK (for fan kit to center section)

what **great systems** are built on.

A brand of liegrand



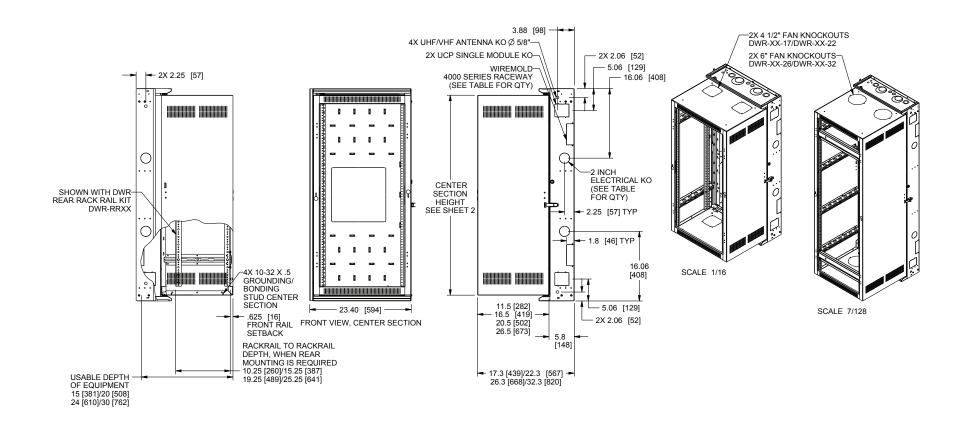
middleatlantic.com | middleatlantic.ca

GREENGUARD PRODUCT CERTIFIED FOR LOW CHEMICAL EMISSIONS

DWR Series

basic dimensions

NOTE(S): 1) 17", 22", 26" AND 32" DEEP MODELS ARE REPRESENTED IN THIS DRAWING (DWR-XX-17)/(DWR-XX-22)/ (DWR-XX-26)/(DWR-XX-32) 2) DIMENSIONS ARE IN THE FORMAT IN [MM]



what **great systems** are built on.™

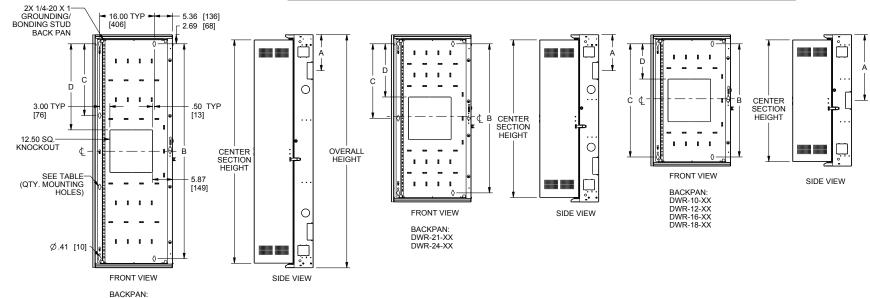


DWR Series

basic dimensions

NOTE(S): 1) 17", 22", 26" AND 32" DEEP MODELS ARE REPRESENTED IN THIS DRAWING (DWR-XX-17)/(DWR-XX-22)/ (DWR-XX-26)/(DWR-XX-32) 2) DIMENSIONS ARE IN THE FORMAT IN [MM]

	OVERALL HEIGHT IN[MM]	CENTER SECTION HEIGHT IN[MM]	RACKING HEIGHT IN[MM]	RACK SPACES	WEIGHT CAPACITY	2" EKO BACK PAN	WIREMOLD 4000 SERIES	"A" WIREMOLD 4000 SERIES SPACING	"B" MOUNTING HOLE SPACING	"C" MOUNTING HOLE SPACING HINGE SIDE	"D" KNOCKOUT TOP TO MOUNTING HOLE SPACING	QUANTITY MOUNTING HOLES
DWR-10-17	24.50 [622]	21.63 [549]	17.50 [445]	10 SP	200 lbs	-	1	12.25 [311]	19.13[486]	19.13[486]	3.31[84]	4
DWR-10-22	24.50 [622]	21.63 [549]	17.50 [445]	10 SP	200 lbs	-	1	12.25 [311]	19.13[486]	19.13[486]	3.31[84]	4
DWR-12-17	28.00 [711]	25.13 [638]	21.00 [533]	12 SP	200 lbs	-	1	14.00 [356]	22.63[575]	22.63[575]	5.06[129]	4
DWR-12-22	28.00 [711]	25.13 [638]	21.00 [533]	12 SP	200 lbs	-	1	14.00 [356]	22.63[575]	22.63[575]	5.06[129]	4
DWR-12-26	28.00 [711]	25.13 [638]	21.00 [533]	12 SP	200 lbs	-	1	14.00 [356]	22.63[575]	22.63[575]	5.06[129]	4
DWR-12-32	28.00 [711]	25.13 [638]	21.00 [533]	12 SP	200 lbs	-	1	14.00 [356]	22.63[575]	22.63[575]	5.06[129]	4
DWR-16-17	35.00 [889]	32.13 [816]	28.00 [711]	16 SP	200 lbs	-	1	17.50 [445]	29.63[753]	29.63[753]	8.56[217]	4
DWR-16-22	35.00 [889]	32.13 [816]	28.00 [711]	16 SP	200 lbs	-	1	17.50 [445]	29.63[753]	29.63[753]	8.56[217]	4
DWR-18-17	38.50 [978]	35.63 [905]	31.50 [800]	18 SP	250 lbs	-	1	19.25 [489]	33.13[841]	33.13[841]	10.31[262]	4
DWR-18-22	38.50 [978]	35.63 [905]	31.50 [800]	18 SP	250 lbs	-	1	19.25 [489]	33.13[841]	33.13[841]	10.31[262]	4
DWR-18-26	38.50 [978]	35.63 [905]	31.50 [800]	18 SP	250 lbs	-	1	19.25 [489]	33.13[841]	33.13[841]	10.31[262]	4
DWR-18-32	38.50 [978]	35.63 [905]	31.50 [800]	18 SP	250 lbs	-	1	19.25 [489]	33.13[841]	33.13[841]	10.31[262]	4
DWR-21-17	43.75 [1111]	40.88 [1038]	36.75 [933]	21 SP	250 lbs	4	2	10.56 [268]	38.38[975]	19.19[487]	12.94[329]	5
DWR-21-22	43.75 [1111]	40.88 [1038]	36.75 [933]	21 SP	250 lbs	4	2	10.56 [268]	38.38[975]	19.19[487]	12.94[329]	5
DWR-24-17	49.00 [1245]	46.13 [1172]	42.00 [1067]	24 SP	300 lbs	4	2	10.56 [268]	43.63[1108]	21.81[554]	15.56[395]	5
DWR-24-22	49.00 [1245]	46.13 [1172]	42.00 [1067]	24 SP	300 lbs	4	2	10.56 [268]	43.63[1108]	21.81[554]	15.56[395]	5
DWR-24-26	49.00 [1245]	46.13 [1172]	42.00 [1067]	24 SP	300 lbs	4	2	10.56 [268]	43.63[1108]	21.81[554]	15.56[395]	5
DWR-24-32	49.00 [1245]	46.13 [1172]	42.00 [1067]	24 SP	300 lbs	4	2	10.56 [268]	43.63[1108]	21.81[554]	15.56[395]	5
DWR-35-17	68.25 [1734]	65.38 [1661]	61.25 [1558]	35 SP	300 lbs	4	2	10.56 [268]	62.88[1597]	21.00[533]	25.19[640]	6
DWR-35-22	68.25 [1734]	65.38 [1661]	61.25 [1558]	35 SP	300 lbs	4	2	10.56 [268]	62.88[1597]	21.00[533]	25.19[640]	6
DWR-35-26	68.25 [1734]	65.38 [1661]	61.25 [1558]	35 SP	300 lbs	4	2	10.56 [268]	62.88[1597]	21.00[533]	25.19[640]	6



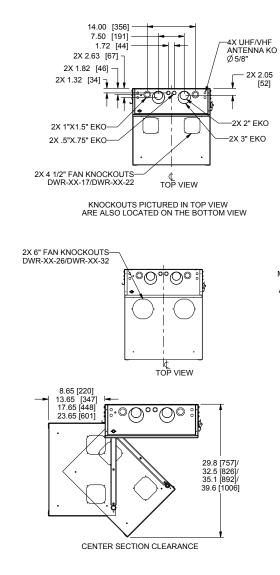
what **great systems** are built on.™

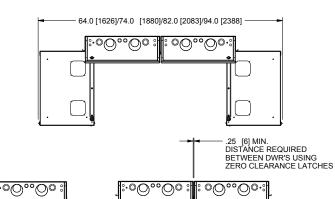
DWR-35-XX

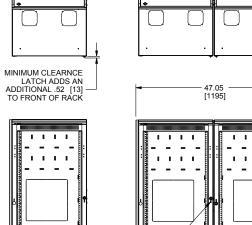


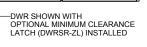
DWR Series

basic dimensions

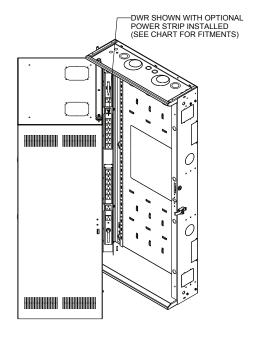








CENTER SECTION TRIM POWER								
	PD-815 SERIES (QTY)	PD-2415 SERIES (QTY)						
DWR-10-xx	1	N/A						
DWR-12-xx	1	N/A						
DWR-16-xx	1	N/A						
DWR-18-xx	1	N/A						
DWR-21-xx	1 OR 2	N/A						
DWR-24-xx	1 OR 2	N/A						
DWR-35-xx	1 OR 2	1						



NOTE(S): 1) DIMENSIONS ARE IN THE FORMAT IN [MM]

what **great systems** are built on.™



