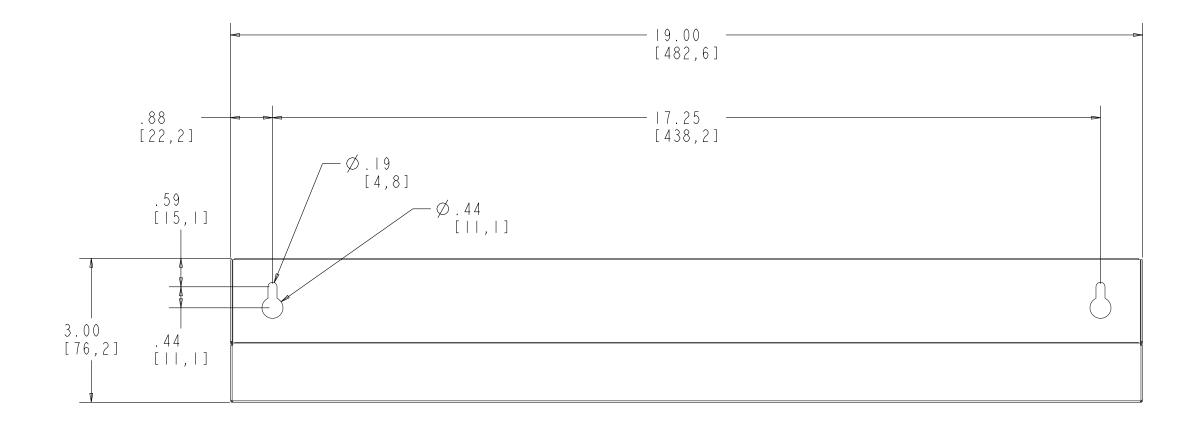
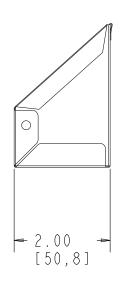
NOTES:

I. MATERIAL: .015± TK BRIGHT 430 STAINLESS STEEL

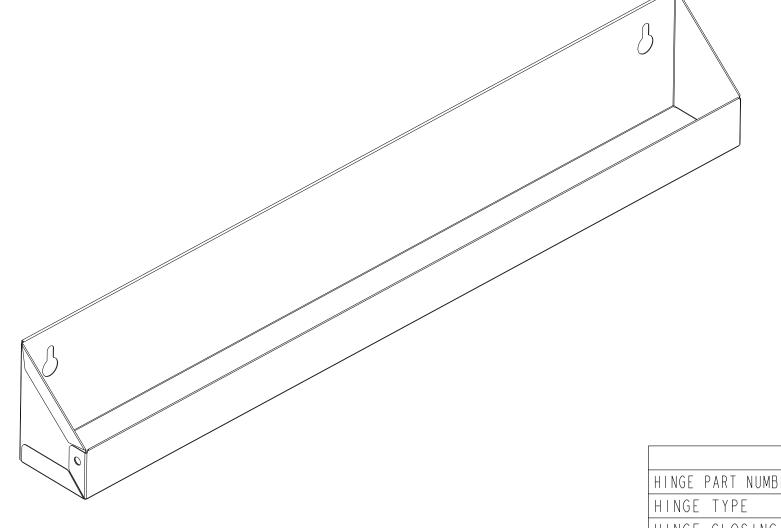




CUSTOMER DRAWING

This drawing is the property of Rev-A-Shelf (RAS) and is disclosed in confidence to the extent its subject matter is original to RAS. Any vendor receiving this drawing from RAS shall hold and use this drawing for the sole benefit of RAS and shall not disclose it to, or use or reproduce it for any third party, or perform any act adverse to the interest of RAS with respect to this drawing without the express written permission of RAS. Vendors shall not revise any physical, dimensional or performance characteristic unless authorized by Rev-A-Shelf Engineering.

					INCH	AMERICAN PROJECTION	DRAWN	BY RKT	7/29/1/		REV-A-SHE	IF, inc.
Γ					[MM]		Did (W)	ואט	17 6 37 1 4	size B		STAINLESS UT TRAY
						TOLERANCES DEC. D) .XX ±.03 [.8mm]	ANGLES ±1/2°	MATE	RIAL	DRA (WING NO. 558 - - 900	SCALE 0 . 500
	REV.	DATE	BY	DESCRIPTION OF CHANGE	(OTHE	R).XX ±.02 [.5mm XXX ±.005 [.13 mm IONS ±1/32 [.8 mn]	FINISH	1	PAR (TNO. 5581-11-1900	SHEET OF 2



PART DIMENSIONS									
WIDTH	19.00 [482,6]								
DEPTH	2.00 [50,8]								
HEIGHT *	3.00 [76,2]								

* HEIGHT W/ SELF-HOLDIN HINGES: 3.80 [96,5]

MIN CABINET OPENING **									
	FACE FRAME	FRAMELESS	INSET FACE FRAME	INSET FRAMELESS 21.25 [540]					
WIDTH	21.25 [540]	21.25 [540]	21.25 [540]						
DEPTH	2.25 [57,2]	2.25 [57,2]	3.00 [76,2]	3.00 [76,2]					
HEIGHT	3.88 [98,4]	3.88 [98,4]	3.88 [98,4]	3.88 [98,4]					

** MCO BASED ON SELF-HOLDIN HINGES

HINGE SPECIFICATIONS									
HINGE PART NUMBER	HA 95-MZ	RELEASE PART NUMBER	N / A						
HINGE TYPE	PIVOT	HINGE EXTENSION	45°	MAX WEIGHT					
HINGE CLOSING	N / A	HINGE LENGTH	N / A	RATING					
HINGE MOUNTING	SIDE	HINGE FINISH	ZINC	N / A					

CUSTOMER DRAWING

This drawing is the property of Rev-A-Shelf (RAS) and is disclosed in confidence to the extent its subject matter is original to RAS. Any				
vendor receiving this drawing from RAS shall hold and use this drawing				
for the sole benefit of RAS and shall not disclose it to, or use or reproduce it for any third party, or perform any act adverse to the interest				
of RAS with respect to this drawing without the express written permission of RAS. Vendors shall not revise any physical, dimensional or				
performance characteristic unless authorized by Rev-A-Shelf Engineering.	REV.	DATE	BY	DESCRIPTION OF CHANGE

			INCH	AMERICAN PROJECTION	DRAWN	BY RKT	7/29/14	REV-A-SHEL		IF, inc.
			[MM]		Biotoria	ואט		size B	REGULAR 19" S STEEL TIP O	TAINLESS UT TRAY
			MAT. DEC. (WOOD) .XX ±.03 [.8m		ANGLES	MATERIAL		DRA	ving no. 658 - - 900	SCALE 0 . 500
				R) .XX ±.02 [.5mm		FINISH	1	PART		SHEET OF
DATE	BY	DESCRIPTION OF CHANGE	(ALL) .XXX ±.005 [.13 FRACTIONS ±1/32 [.8						6581-11-1900	2 2