FROM ORDINARY TO VISIONARY

FLORENCE

CENTRALIZED MAIL & PACKAGE DELIVERY

FLORENCE IS THE SOLUTION

DYNAMIC DESIGN

Florence versatile[™] 4C mailbox suites provide pre-configured mailbox and parcel locker modules in 12 heights.


CUSTOM CONFIGURATIONS

Use our industry-unique Revit Configurator to build custom solutions.



Surface mount 4CADD-10 & 4CADS-04 White with engraved door ID Pairs with 4CADS-2P for large parcels

florencemailboxes.com/architects-toolkit







Recessed mount 4CADD-09 (left & right aisles) Recessed mount 4C06-D-10 (center aisle) Dark Bronze with engraved door ID Pairs with 4CADS-2P & 4C06S-1P for large parcels Add 4C10S-BIN for trash/recycling

FLORENCE IS SOPHISTICATED

FORM AND PRICE

Take the utilitarian to a work of art at a price point that's on budget.





COMPLIANT

DESIGNING SOLUTIONS

Florence versatile[™] 4C mailbox suites are designed to work with U.S. Postal Service and ADA installation requirements.

Surface-mount 4C11D-20 Surface-mount Collar SM11D Dark Bronze with engraved door ID Pairs with 4C11D-4P for large parcels Add 4C11S-BIN for trash/recycling


FLORENCE IS
 ON

CREATE

Form a space that pairs innovation with inspiration. Surface-mount collars are ideal for limited wall depth or material that's difficult to cut into.



FLORENCE IS CONTRACTOR-FRIENDLY



PROVEN HISTORY

Architects specify Florence versatile[™] 4C mailboxes because they know they can rely on their quality and Florence service. Detailed drawings and install manuals written with the contract installer in mind helps insure the product goes in successfully for your client's project.

HARMONY

Design elements for visual pleasure and user experience. Recessed mount 4C15D-18 Dark Bronze with engraved door ID Pairs with 4C16S-3P for large parcels Add 4C16S-BIN for trash/recycling Housed in a custom-built structure to created an outdoor mailroom

_

FLORENCE IS QUALITY

DURABLE

Choices are plentiful when using Florence versatile[™] 4C mailbox suites to design an outdoor mailroom.

Customize your design with one of eight durable architectural colors to either blend in or stand out in your design.





FLORENCE IS PREPARED

RESIDENT USER EXPERIENCE

Florence Corporation is a source for both U.S. Postal Service and private carrier package solutions.

Online purchases are part of our everyday lifestyle. Our products are designed to help ensure resident package deliveries stay safe until they return home.

> Package Concierge® provides electronic package management solutions for apartments with the Premier and Express Locker series and Package Room Access Control System.

> Paired with versatile[™] USPS 4C compliant mailbox suites, Florence offers the complete mailroom amenity.


ARCHITECT RESOURCES

florencemailboxes.com/architects-toolkit

POWDERCOAT FINISH REFERENCE

Customize your Florence versatile[™] 4C mailbox suites with one of 8 durable architectural colors to either blend in or stand out in your design.





Colors are representative of the actual powdercoat finish but are limited by printing conditions and may vary slightly from finished product. Pantone color numbers shown in parenthesis are for reference purposes. Color availability may change without notice.

COMPLIANCE

Florence versatile[™] USPS STD-4C compliant mailboxes meet design, security and installation regulations to receive the designation USPS Approved.



Design mailrooms to ensure installation meets USPS, ADA and FHA Compliance as well as local codes.




Florence's versatile[™] STD-4C mailboxes can also be used for private distribution.

DISTRIBUTION NOT USPS APPROVED

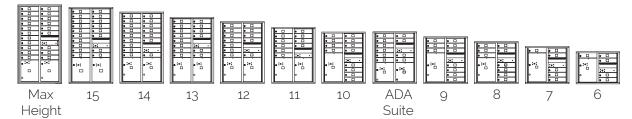
SUPPORTING ARCHITECTS' SPECIFICATION PROCESS

Florence offers an industry-unique online Revit mailbox configurator you can use to create your own versatile[™] 4C installation. This drag-and-drop tool helps guide you step-by-step and you have the option to submit it for a quote. We understand your time constraints and waiting on your products will never be an issue with formats you need: AutoCAD, BIM, 3D Revit, PDF



versatile[™]4C MAILBOX SUITES OVERVIEW

HEIGHT OPTIONS Numbers below units indicate "Number of Doors High"



DOOR ID OPTIONS



Custom Engraving or Decals with up to 12 characters per line, up to 2 lines per door.

SURFACE-MOUNT COLLARS



INT COLLARS COLLEC

COLLECTION BOXES & WASTE/RECYCLING BINS



Powering your commercial & residential centralized mailbox solutions since 1934.

STD-4C Mailboxes Cluster Box Units Replacement Mailboxes Accessories

FlorenceMailboxes.com 800.275.1747