

PART DIMENSIONS								
	MIN	MAX						
WIDTH	21							
DEPTH	22							
HEIGHT	4.42							
CONTAINER CAPACITY								
CONTAINER UOM								

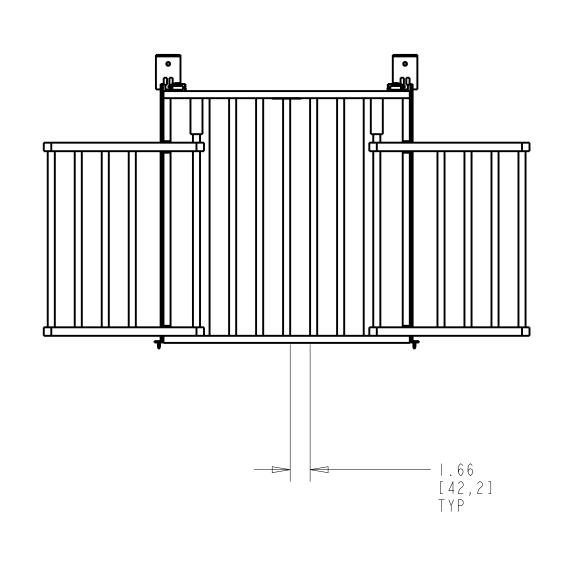
MIN CABINET OPENING									
	FACE FRAME	FRAMELESS		INSET					
			FACE FRAME	FRAMELESS					
WIDTH	21	21	21	21					
DEPTH	22	22	22	22					
HEIGHT	4.75	4.75	4.75	4.75					

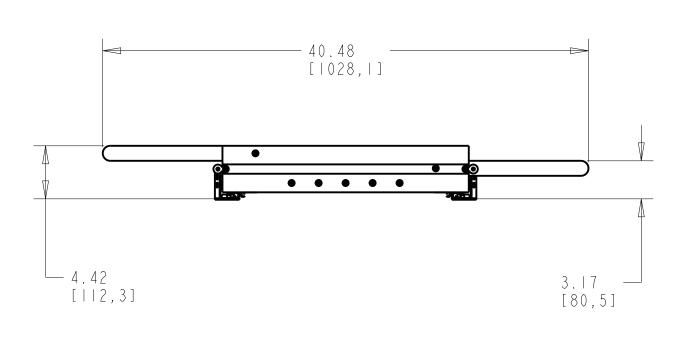
SLIDE SPECIFICATIONS									
SLIDE MANUFACTURER	BLUM								
SLIDE PART NUMBER	563H5330B	RELEASE PART NUMBER	T51-1801						
SLIDE TYPE	UNDERMOUNT	SLIDE EXTENSION	FULL	MAX WEIGHT RATING					
SLIDE CLOSING	SOFT	SLIDE LENGTH	21 [533MM]						
SLIDE MOUNTING	SIDE	SLIDE FINISH	ZINC	90 LB					

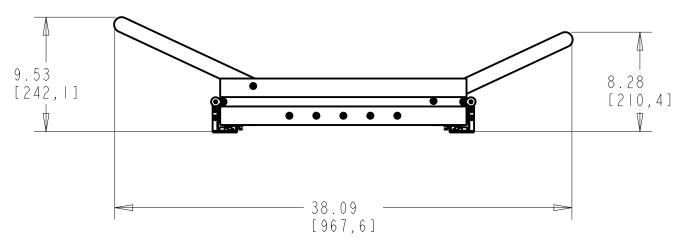
CUSTOMER DRAWING

This drawing is the property of Rev-A-Shelf (RAS) and is disclosed in confidence to the extent its subject matter is original to RAS. Any vendor receiving this drawing from RAS shall hold and use this drawing for the sole benefit of RAS and shall not disclose it to, or use or reproduce it for any third party, or perform any act adverse to the interest of RAS with respect to this drawing without the express written permission of RAS. Vendors shall not revise any physical, dimensional or performance characteristic unless authorized by Rev-A-Shelf Engineering.

_					INCH	AMERICAN PROJECTION	DRAWN	<b>by</b> JAB	2/8/23	CLZE	REV-A-SHELF, INC.		
					[MM] —					size B	SLIDES FOR 24 INCH CABINET		
						MAT. DEC. (WOOD) .XX ±.03 [.8mm]		0) .XX $\pm$ .03 [.8mm] $\pm$ 1/2		MATERIAL		DRAWING NO. 4WDR-24HSC-1 0.200	
	REV.	DATE	BY	DESCRIPTION OF CHANGE	(ALL) .	R) .XX $\pm$ .02 [.5mm] XXX $\pm$ .005 [.13 mm] IONS $\pm$ 1/32 [.8 mm]		FINISI	1	PAR	T NO. 4WDR - 24HSC - 1 SHEET OF 2 3		







CUSTOMER DRAWING

						AMERICAN PROJECTION	DRAWN	BY I A R	2/8/23	REV-A-SHELF, mc.		
F						$\bigcirc$		JAD		size B	WOOD DRYING RA SLIDES FOR 24 II	
					MAT. (WOOE	TOLERANCES DEC. D) .XX ±.03 [.8mm]	ANGLES	MATE	RIAL	DRA	wing no. 4WDR-24HSC-1	<b>SCALE</b> 0 . 200
	REV.	DATE	BY	DESCRIPTION OF CHANGE	(OTHER) .XX $\pm$ .02 [.5mm (ALL) .XXX $\pm$ .005 [.13 mm FRACTIONS $\pm$ 1/32 [.8 mn		]	FINISI	H	PAR	t no. 4WDR-24HSC-1	SHEET OF 3 3

This drawing is the property of Rev-A-Shelf (RAS) and is disclosed in confidence to the extent its subject matter is original to RAS. Any vendor receiving this drawing from RAS shall hold and use this drawing for the sole benefit of RAS and shall not disclose it to, or use or reproduce it for any third party, or perform any act adverse to the interest of RAS with respect to this drawing without the express written permission of RAS. Vendors shall not revise any physical, dimensional or performance characteristic unless authorized by Rev-A-Shelf Engineering.